Blu2Light Light Management - Blu2Light MultiSensor XL



BLUETOOTH® WIRELESS
TECHNOLOGY DEVICES FOR
INSTALLATION IN LUMINAIRES





BLUETOOTH® WIRELESS MOVEMENT AND DAYLIGHT SENSOR WITH BLUETOOTH-DALI-CONNECTIVITY

Blu2Light - The intelligent wireless lighting control solution

Blu2Light is the first completely open Bluetooth® wireless technology system with mesh functionality for the professional lighting market, which, in addition to a variety of functions for lighting control, offers the luminaire manufacturer added IoT benefits with maximum system security.

MultiSensor XL

Motion and daylight sensor with DALI connectivity and Bluetooth® wireless technology for HighBay applications up to 12 m mounting height.

Blu2Light MultiSensor XL

- CONFIGURATION VIA LINA CONNECT APP
- CONTROL VIA LINA TOUCH APP
- CONNECTION OF UP TO 64 DALI DRIVERS
- INTEGRATED BEACON FUNCTIONALITY
- COMPLETE BLU2LIGHT MESH NETWORK DEVICE
- OPERATING LIFETIME: 50,000 HRS.
- PRODUCT GUARANTEE: 5 YEARS

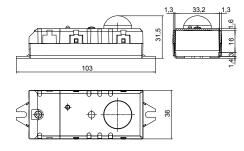


Blu2Light MultiSensor XL

Blu2Light MultiSensor XL

For ceiling or luminaire installation
Dimensions (LxWxH): 103x36x31.5 mm
With cord grip and built-in LED (blue-green):
The LED flashes in configuration mode.
Mounting: with 2 M3 screws
Weight: 40 g

Ref no.: 186800





Туре	Blu2Light MultiSensor XL		
Ref. No.	186800		
Communication	Blu2Light Mesh Network		
Frequency range	2402-2480 MHz		
HF output power	< 10 mW EIRP		
Power consumption standby/operation	< 0.24 W (max. 15 mA at 16 V)		
Power supply	via DALI bus		
Operating temperature ta	0-50 °C		
IP protection	IP20		
Protection class			
Dimensions (LxWxH)	103x36x31.5 mm		
Casing	polycarbonat, white		
Weight	40 g		
Plug-in terminals for conductor cross-section	0,75-2.5 mm ²		
Detection range (at ta = 20 °C)	A mounting height of max. 12 m results in a detection area with a diameter of approx. 15 m.		
PIR detection range	0.1 m to max. 12 m (temperature dependent)		
Movement speed	1.0 m/s		
Light sensor	0-1000 lx, Vlambda compensated		

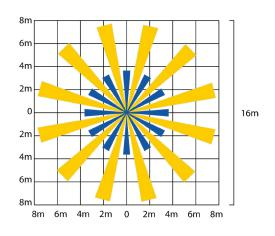
Product guarantee

- 5 years
- The conditions for the Product Guarantee of the Vossloh-Schwabe Group shall apply as published on our homepage (www.vossloh-schwabe.com).
 We will be happy to send you these conditions upon request.

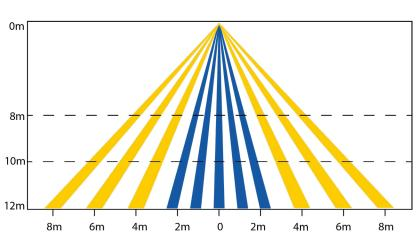




Detection range Top view



Side view



The values in this data sheet may change due to technical innovations and are subject to change without notice.



Blu2Light MultiSensor XL

General Safety and Mounting Instructions

- Only qualified persons are allowed to install Blu2Light products.
- Prior to installing and commissioning the system, read these instructions carefully. Only this will guarantee correct and safe handling. Please keep these instructions as you may need them later.
- The devices must always be disconnected before any work is carried out on them
- The applicable safety and accident prevention regulations must be observed.
- Opening by unqualified personnel of the products is prohibited: Risk of death from electric shock!
- The devices must only be repaired by the manufacturer.
- Only DALI power supply may be connected.
- Overvoltage protection of the DALI interface: Connecting higher voltages than DALI voltage will destroy the products. Operation with 24 V / 110 V / 230 V is generally not permitted!

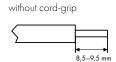
Mounting

Prepare the cables, connect them to the sensor and attach the cord grip.
 Please use the fixing lugs provided.

Installation instructions DALI connection

- Conductor cross-section for all terminals: 0.75-2.5 mm² for rigid or flexible conductors
- Screw terminals: max. tightening torque 0.4 Nm

with cord-grip 7-10 mm



- The DALI bus is not designed in SELV as standard. Cables must be mains voltage-proof.
- Running the DALI bus line together with the mains line in one cable
 is permitted up to a maximum of 100 m, e.g. with NYM 5x1.5 mm².
 Please ensure that the maximum length for the DALI bus is observed
 during installation:

	2.5/1.5mm ²	1mm ²	0.75mm ²	0.5mm ²
6.2 Ω max.	300m	180m	130m	80m

Setup and operation

- The Blu2Light devices are configured with the LiNA Connect app and can be operated via the LiNA Touch app.
- For the exact procedure for the configuration of the devices please refer to the instructions in the LiNA Connect app or in the corresponding documentation.
- A tablet is required for setup, both tablets and smartphones can be used for operation. Both are not included in the scope of delivery.
- For information on the iOS and Android operating systems that can currently be used, refer to the LiNA Connect/ LiNA Touch manual:



Important note:

- Please refer to the installation instructions included with the product and the applicable Blu2Light system data sheet before installation. Make sure that the Bluetooth radio signal can propagate freely according to the specifications.
- All Blu2Light devices that are supplied via DALI may only be connected
 to one DALI power supply! Therefore, it is not permissible to connect
 several Blu2Light devices to one power supply. In this case, malfunctions
 will occur.
- CAUTION: If this Blu2Light product is connected to several DALI drivers with an active DALI interface (e.g. D4i), the product may be permanently damaged immediately after the operating voltage is applied if the sum of the individual supplies exceeds the maximum DALI current. Switching on the supply voltage without first checking the maximum current must therefore be ruled out. If necessary, the power supplies of individual DALI devices must be deactivated individually before commissioning the system; the steps required for this can be found in the manual of the respective manufacturer of the operating device.

Bluetooth® wireless technology

The Bluetooth® word mark and logos are registered trademarks owned by the Bluetooth SIG, Inc. and any use of such marks by Vossloh-Schwabe is under license. Other trademarks and trade names are those of their respective owners.



We, Vossloh-Schwabe Deutschland GmbH, herewith confirm that these devices comply with the basic requirements of the directive 2014/53 / EU and other relevant directives. The entire text of the declaration of conformity can be obtained from the following address: www.vossloh-schwabe.com

The values in this data sheet may change due to technical innovations and are subject to change without notice

